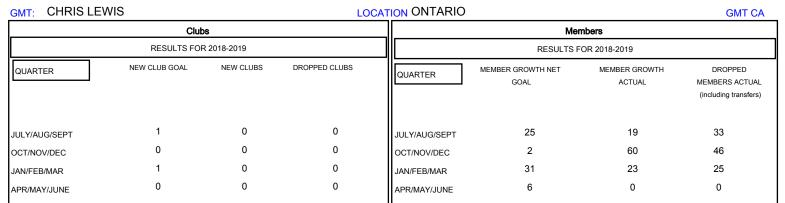
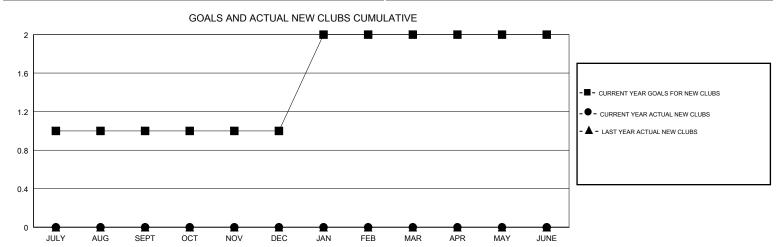


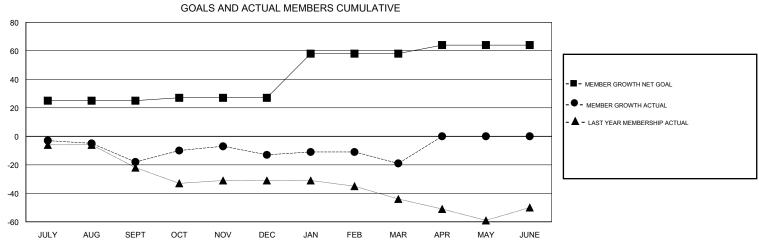
MONTHLY MEMBERSHIP PROGRESS REPORT

District A 5

Results as of: 03/31/2019







DROPPED CLUBS: 0 DROPPED MEMBERS		29 CLUBS OF 53 ADDED 1 OR MORE NEW MEMBERS	GENDER DISTRIBUTION MALE 695 (57.15%) FEMALE 521 (42.85%) Women Percentage Fiscal Year Goal: 48%	
DECEASED	15	CLICK HERE FOR CUMULATIVE MEMBERSHIP DATA	TOTAL FAMILY UNIT MEMBERS	223
CLUB CANCELLED OTHER	0 89		FAMILY MEMBERS PAYING HALF	113
TOTAL	104			